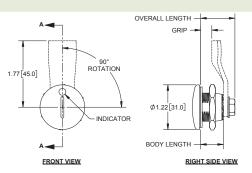
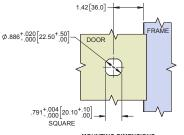


Low Profile Quarter-turn Latches







M	วบ	NT	ING	DI	ME	NSI	ONS	i
24	16	0.1	MA	X	THI	CKI	VF.S	ç

Part Number	Material	Finish	Plug Style	Description	Body Length	Overall Length	Keys
41-60BK		matte black powder coated	Î	slotted	.63 [16.0]	.93 [23.7]	no key
41-60TC		textured chrome					110 Key
41-61BK		matte black powder coated	Ô	8MM square			4-19K01
41-61TC	die cast zinc	textured chrome					4-13601
41-62BK		matte black powder coated		7MM triangle			30K
41-62TC		textured chrome					JUK
41-63BK		matte black powder coated		wing handle			no key
41-63TC		textured chrome					по кеу
41-67TC		textured chrome		recessed 8MM square			no key
41-70BK		matte black powder coated	Î	slotted	.94 [24.0]	1.25 [31.7]	na kau
41-70TC		textured chrome					no key
41-71BK		matte black powder coated	Ö	8MM square			4-19K01
41-71TC		textured chrome					4-19KU1
41-72BK		matte black powder coated		7MM triangle			30K
41-72TC		textured chrome					30K
41-73BK		matte black powder coated		wing handle			no key
41-73TC		textured chrome					no key



- ▶ includes: body nut, cam retaining screw, detent washer, face gasket, and internal O-ring
- use only with cams below, sold separately
- ▶ keys sold separately
- ▶ intended for NEMA type 4 & 12 enclosures

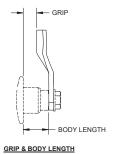
One Point Cams

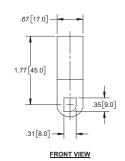
Doub	Gr		
Part Number	Short Body Length	Long Body Length	Offset In
12C100		.24 [6.0]	.71 [18.0] in
12C101		.31 [8.0]	.63 [16.0] in
12C102	.08 [2.0]	.39 [10.0]	.55 [14.0] in
12C103	.16 [4.0]	.14 [12.0]	.47 [12.0] in
12C104	.24 [6.0]	.55 [14.0]	.39 [10.0] in
12C105	.31 [8.0]	.63 [16.0]	.31 [8.0] in
12C106	.39 [10.0]	.71 [18.0]	.24 [6.0] in
12C107	.47 [12.0]	.79 [20.0]	.16 [4.0] in
12C108	.55 [14.0]	.87 [22.0]	.08 [2.0] in
12C109	.63 [16.0]	.94 [24.0]	.00 [0.0]

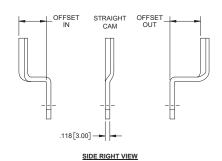
- ▶ steel, zinc plated
- ▶ these cams only work with locks on this page

Part	Gr			
Number	Short Body Length	Long Body Length	Offset Out	
12C110	.71 [18.0]	1.02 [26.0]	.08 [2.0] out	
12C111	.79 [20.0]	1.10 [28.0]	.16 [4.0] out	
12C112	.87 [22.0]	1.18 [30.0]	.24 [6.0] out	
12C113	.94 [24.0]	1.25 [32.0]	.31 [[8.0] out	
12C114	1.02 [26.0]	1.34 [34.0]	.39 [10.0] out	
12C115	1.10 [28.0]	1.42 [36.0]	.47 [12.0] out	
12C116	1.18 [30.0]	1.50 [38.0]	.55 [14.0] out	
12C117	1.25 [32.0]	1.57 [40.0]	.63 [16] out	
12C118	1.34 [34.0]	1.65 [42.0]	.71 [18.0] out	
12C119	1.42 [36.0]	1.73 [44.0]	.79 [20.0] out	

- ▶ steel, zinc plated
- ▶ these cams only work with locks on this page







To Place Order: \(800.433.5554 \) order@spep.com